FRYERS



1ER85 SERIES FREE STANDING ELECTRIC FRYERS

Item # _



Model 1ER85C Shown with caster accessory





887F



SPECIFICATIONS

Electric deep fat fryer, Vulcan-Hart Model No. 1ER85A: Solid analog state knob, 1ER85D: Solid state digital, 1ER85C: Computer temperature controls are adjustable from 200° to 390°F and include 3 melt cycle and high limit control. Stainless steel cabinet with four 6" adjustable legs. 16 gauge stainless steel fry tank holds 85 lbs. of frying compound. 11½" full port ball type drain valve. 24 kW low watt density ribbon style heating elements. Twin fry baskets. Power supply is 208 volt, 50/60 Hz, 3 phase.

Overall Dimensions:

21"w x $34\frac{1}{8}$ "d x $41\frac{1}{16}$ "h working height is $36\frac{1}{4}$ "

NSF listed. CSA design certified.

Specify voltage when ordering.

1ER85A	Solid state analog knob controls.
1ER85D	Solid state digital controls.
1ER85C	Programmable computer controls.

STANDARD FEATURES

- Stainless steel front and sides.
- Four 6" adjustable legs.
- 16 gauge stainless steel fry tank, 85 lb. capacity.
- Ten year limited fry tank warranty.
- 1¼" full port ball type drain valve.
- 24 kW low watt density ribbon style heating elements.
- Multiple fat melt modes.
- High limit control.
- Twin fry baskets with plastic coated handles.
- One year limited parts and labor warranty.

CONTROLS

- **1ER85A** Solid state analog knob control. Accurate temperature control 200°F to 390°F within +/- 2°. Multiple fat melt modes, fast recovery.
- 1ER85D Solid state digital read temperature control. Accurate temperature control 200°F to 390°F within +/- 2°. Multiple fat melt modes, fast recovery, boil out mode and two countdown timers.
- 1ER85C Computer control digital read temperature control. Accurate temperature control 200°F to 390°F within +/- 2°. Multiple fat melt modes, fast recovery and boil out mode. Ten programmable product key sand ten countdown timers. Secondary and advanced programming options.

OPTIONAL FEATURES (Factory Installed) ☐ 480 volt, 3 phase. (Separate 120 volt, 20 amp electric supply required.) ☐ Second year extended limited parts and labor warranty ACCESSORIES (Packaged & Sold Separately) ☐ Stainless steel tank cover - doubles as a work surface top

Stainless steel tank cover - doubles as a work surface top
 Set of four 6" adjustable casters (2 locking).
 Extra set of twin fry baskets - 9¹/₄"w x 15¹/₄"d x 6"h
 Large single fry basket - 18³/₄"w x 15¹/₄"d x 6"h
 Frymate™ VX21S dump station
 Connecting Kit(s) - connect two fryers together (banking strip, brackets and hardware)

□ 10" high stainless steel removable splash guard



a division of ITW Food Equipment Group LLC

P.O. Box 696 Louisville, KY 40201 Toll-free: 1-800-814-2028 Local: 502-778-2791 Quote & Order Fax: 1-800-444-0602

ER KLEENSCREEN PLUS® FILTRATION SYSTEM BUILT-IN FILTRATION SYSTEM FOR 2ERF, 3ERF & 4ERF FRYERS



Model 2ER85DF

Shown on casters (Accessory)





887F



887F

SPECIFICATIONS

Built-in filter system, Vulcan-Hart Model No. (# of fryers - 2, 3 or 4) ER (50 or 85) (control type A, D, or C) F (add suffix -F to fryer battery Model No., i.e. 2ER50DF). Filter system accommodates a maximum of four cabinets for ER50F and maximum of three for ER85F. Drawer style filter pan assembly holds 70 lbs. shortening capacity for ER50F and 110 lbs. capacity for ER85F. Filter vessel constructed of drawn (seamless) 18 gauge stainless steel. The 2ER50F filter pan weighs only 12.2 lbs. and the filter pan for the 2ER85F weighs only 20.5 lbs. 1/3 H.P. motor and pump circulates hot frying compound at the rate of 8 gallons per minute, activated by a one touch push button switch. System provided standard with paperless stainless steel mesh filter screen. Optional KleenScreen PLUS® envelopes filter out particulate down to .5 microns (trial package included). Standard equipment comes on legs, has a tank brush and cleanout rod. Hands free oil return line connection. Drain valve interlock switch turns fryer's heating elements off when drain valve is opened. Power supply is 208 volt, 60 Hz, 3 phase.

UL listed. NSF listed.

STANDARD FEATURES

- Filter system accommodates maximum of four fryer cabinets (ER50F), maximum of three (ER85F).
- Boil Out ByPass[™] easily removes boil out solution from fry tank without contact of drain manifold, filter pan or motor/ pump.
- Drain valve interlock switch (DVI). Turns off heating elements automatically when draining oil or lifting heating elements during cleaning.
- Drawn (seamless) 18 gauge stainless steel filter pan. 70 lbs. frying compound capacity on ER50F, 110 lbs. capacity on ER85F.
- 6" adjustable legs.
- Paperless stainless steel 2 sided filter screen surface area 270 sq. in. Micro Filtration Fabric Envelope filters out particulate down to .5 microns.
- 1/₃ H.P. motor and pump circulates frying compound at a rate of 8.0 gallons per minute.
- One touch push button switch to engage pump and motor (solid state controls).
- Tank brush and clean-out rod.
- One year limited parts and labor warranty.
- 6' High Temperature Discard Hose.
- 10 year fry tank limited warranty.

ACCESSORIES (Packaged & Sold Separately)

- ☐ Stainless steel tank cover doubles as a work surface top.
- ☐ Micro-Filtration Fabric Envelopes 6 filters/per package.
- ☐ Casters, adjustable (2 locking, 2 non-locking).
- ☐ "Add-On" Frymate™ VX15S or VX21S.
- ☐ Rear oil reclamation discard connection (factory installed).
- ☐ Prison Security Package (factory installed).
- ☐ Single Basket Lift (factory installed).

OPTIONS

- 480 volt, 3 phase (NEMA 5-15P). (Separate 120 volt, 20 amp electric supply required.)
- ☐ Second year extended limited parts and labor warranty.

REFERENCE MATERIALS

- See 1ER50 Spec Sheet F32900 for electrical specs.
- See 1ER85 Spec Sheet F32901 for electrical specs.
- See 1ERF Spec Sheet F32969 for single unit KleenScreen PLUS®.



a division of ITW Food Equipment Group LLC

P.O. Box 696 Louisville, KY 40201 Toll-free: 1-800-814-2028 Local: 502-778-2791 Quote & Order Fax: 1-800-444-0602

FRYERS



ER KLEENSCREEN PLUS® FILTRATION SYSTEM BUILT-IN FILTRATION SYSTEM FOR 2ERF, 3ERF & 4ERF FRYERS

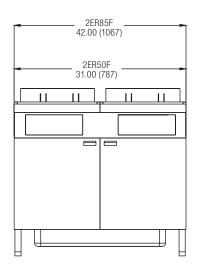
INSTALLATION INSTRUCTIONS

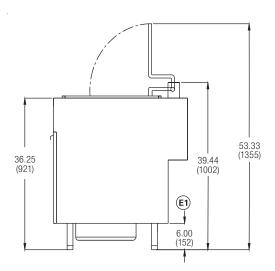
- 1. An adequate ventilation system is required for Commercial Cooking Equipment. Information may be obtained by writing to the National Fire Protection Association, Batterymarch Park, Quincy, MA 02269. When writing refer to NFPA No. 96.
- All models require a 6" clearance at both sides and rear adjacent to combustible construction.
- All models require a 16" (407 mm) minimum clearance to adjacent open top burner units.
- This appliance is manufactured for commercial installation only and is not intended for home use.

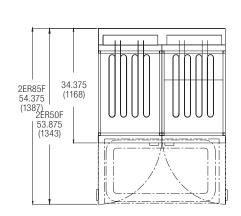
SERVICE CONNECTIONS:

(£1) 480 volt ER KleenScreen PLUS® require a separate 120 V, 60Hz, 1 phase (NEMA 5-15P) electrical power connection to operate the filter motor/pump and digital controls, (not supplied with the fryer).

NOTE: In line with its policy to continually improve its product, Vulcan reserves the right to change materials and specifications without notice.







FILTER SYSTEM SPECIFICATION:

Screen = 270 sq.

Micro Filtration Fabric Envelope = 350 sq. in

MOTOR/PUMP SPECIFICATIONS:

 $480V = \frac{1}{3}$ HP 1750 RPM 8.0 gal./min 120V / 5.0A 50/60Hz 1 Ph. $208V = \frac{1}{3}$ HP 1750 RPM 8.0 gal./min 208V / 3.6A 50/60Hz 1 Ph.

	Filter Pan Capacity	Electrical	Battery Dimensions (Widths)		
Model			2 Fryers	3 Fryers	4 Fryers
2ER50F	70 lbs.	17kW Refer to spec. sheet F-32900	31"	46½"	62"
3ER50F					
4ER50F					
2ER85F	110 lbs.	24kW Refer to spec. sheet F-32901	42"	63"	_
3ER85F					

NOTE: Fryer in battery with fuses (master) must add 5 amps for the motor / pump. Remaining fryers (slave) use amps per spec. sheet.

This appliance is manufactured for commercial use only and is not intended for home use.



a division of ITW Food Equipment Group LLC

P.O. Box 696 Louisville, KY 40201 Toll-free: 1-800-814-2028 Local: 502-778-2791 Quote & Order Fax: 1-800-444-0602